

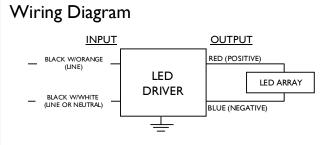
LEDHCNA0024V41FLO

Brand Name	XITANIUM
Description	100W 24V 4.1A
Input Voltage	347~480
Input Frequency	50/60Hz
RoHS	Yes
Status	Active

Electrical Specifications

Output Power (W)	Output Voltage (V)	Output Current (A)	Tcase Max	Input Current (A)	Max. Input Power (W)	Inrush Current (A _{pk} /µs)	Max. THD (%)	Min. Power Factor	Surge Protection (KV)	Weight (Lbs)	Envir. Protection Rating
100	24 cv 3.5~24 cc	0.10~4.16 cv 4.16 cc	85°C	0.32@347V 0.23@480V	117	85/115	20	0.90	3.0	2.84/1270	UL Dry & Damp

cv = constant voltage mode, cc = constant current mode



Input and output use lead-wires. Lead-wires are 18AWG 105C/600V solid copper

Standard Lead Length

	in.	cm.
Black w/ orange stripe	9	23
Black w/ white stripe	9	23
Blue	9	23
Red	9	23
Gray		
Violet		

Maximum Wiring Distance (at full load)

· .			
	Wire Size (AWG)	Distance	
		(feet)	
	26	3	
	24	4	
	22	7	
Ī	20	11	
	18	18	
	16	29	
ſ	14	46	
	12	71	
ſ	10	120	
		•	

Revised 03/02/2012

PHILIPS LIGHTING N.A. 10275 WEST HIGGINS ROAD · ROSEMONT, IL 60018 Tel: 800-322-2086 · Fax: 888-423-1882 · www.philips.com/advance Customer Support/Technical Service: 800-372-3331 · OEM Support: 866-915-5886

Enclosure



	III. (IIIIII)
Case Length	8.34 (211.8)
Case Width	2.35 (59.1)
Case Height	1.47 (37.1)
Mounting Length	9.0 (228.4)
Mounting Width	I.7 (42.9)
Overall Length	9.54 (242.3)





LEDHCNA0024V41FLO

Brand Name	XITANIUM
Description	100W 24V 4.1A
Input Voltage	347~480
Input Frequency	50/60Hz
RoHS	Yes
Status	Active

Installation & Application Notes:

Section I – Physical Characteristics

- I.I LED Driver shall be installed inside an electrical enclosure
- 1.2 Wiring inside electrical enclosure shall comply with 600V/105°C rating or higher.

Section II – Performance

- 2.1 LED Driver is UL Class 2 power unit as per UL1310. It is also listed in the UL Sign Accessory Manual (UL SAM).
- 2.2 LED Driver has Class A sound rating.
- 2.3 LED Driver has a minimum operating ambient temperature of -40°C.
- 2.4 LED Driver has a life expectancy of 50,000 hours at Tcase of \leq 75°C.
- 2.5 LED Driver has a life expectancy of 100,000 hours at Tcase of $\leq 65^{\circ}$ C.
- 2.6 LED Driver has a typical self rise of 25°C at maximum load in open air without heat sink.
- 2.7 LED Driver is certified by UL for use in a dry or damp location (Outdoor Type I).
- 2.8 LED Driver tolerates sustained open circuit and short circuit output conditions without damage.
- 2.9 LED Driver maximum allowable case temperature is 85°C see product label for measurement location.
- 2.10 LED Driver has a failure rate of $\leq 0.01\%$ per 1,000 hours
- 2.11 LED Driver reduces output power to LEDs if maximum allowable case temperature is exceeded.
- 2.12 LED Driver complies with FCC rules and regulations, as per Title 47 CFR Part 15 Non-Consumer (Class A).

Section III - UL Conditions of Acceptability (File E220165)

- When installed in the end product, consideration shall be given to the following:
- 3.1 These LED Drivers have been evaluated to comply with Class 2 output criteria.
- 3.2 These LED Drivers are only suitable for use in Dry and Damp locations.
- 3.3 These products are rated as follows:

	Input, 60 Hz.			OUTPUT V and Amperes DC
Model	Volt/V	Amp/A	Power/W	
LEDHCNA0024V41FLO	347-480	0.95-0.40	100	24V and 4.1 A(*)

(*) - For connection to LED array consisting of 100 Watt maximum.

- 3.4 In the end product, power supply spacing to other heat producing components shall be minimum 4 inches spacing to sidewalls, and minimum 2 inches spacing to top of enclosure and mounted not closer than 1 inch end to end or 4 inches side to side from adjacent LED power supplies.
- 3.5 The units were submitted and tested for a maximum manufacturer's recommended Tc point described in the table below. If adjacent LED power supplies are spaced closer than 1 inch end to end or 4 inches side to side, a temperature test shall be conducted in the end use product.

Model No.	Input Voltage, Hz	Max. Case @ Tc, °C	Ambient °C (Reference only)*
LEDHCNA0024V41FLO	347-480, 60	85	52.1 / 52.6

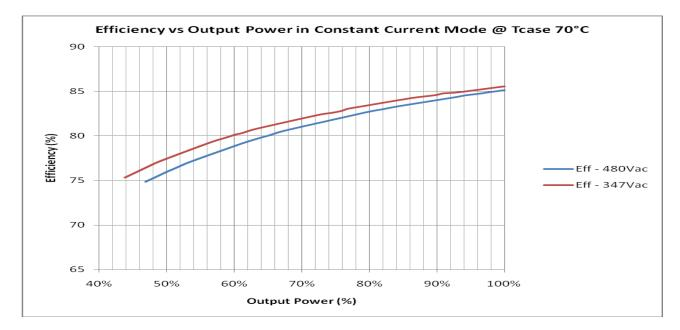
* - 347V / 480V

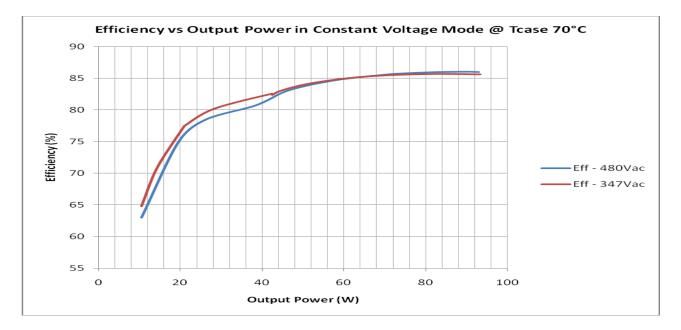
Revised 03/02/2012

PHILIPS LIGHTING N.A.

LEDHCNA0024V41FLO

Brand Name	XITANIUM
Description	100W 24V 4.1A
Input Voltage	347~480
Input Frequency	50/60Hz
RoHS	Yes
Status	Active



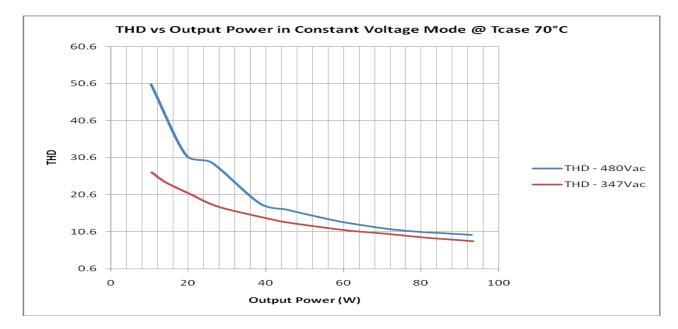


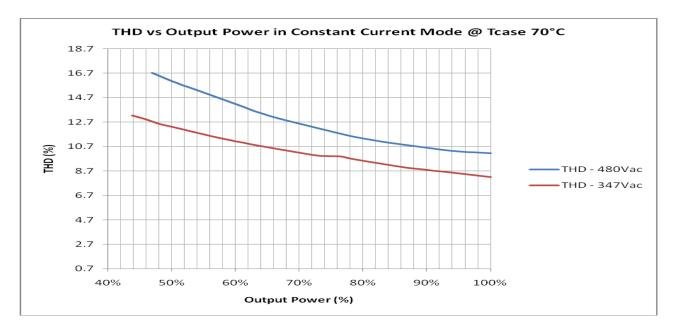
Revised 03/02/2012

PHILIPS LIGHTING N.A.

LEDHCNA0024V41FLO

Brand Name	XITANIUM
Description	100W 24V 4.1A
Input Voltage	347~480
Input Frequency	50/60Hz
RoHS	Yes
Status	Active



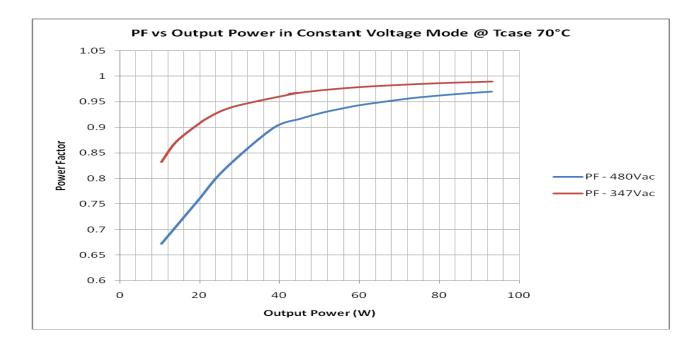


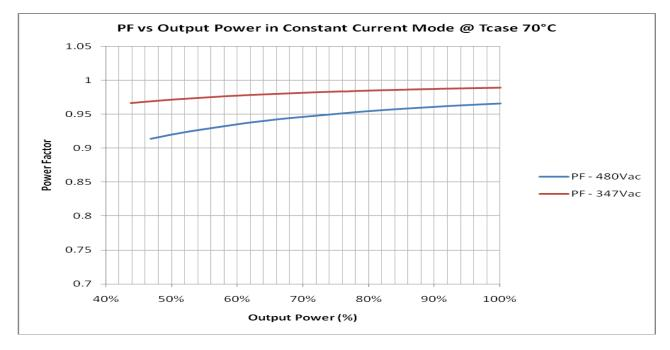
Revised 03/02/2012

PHILIPS LIGHTING N.A.

LEDHCNA0024V41FLO

Brand Name	XITANIUM
Description	100W 24V 4.1A
Input Voltage	347~480
Input Frequency	50/60Hz
RoHS	Yes
Status	Active





Revised 03/02/2012

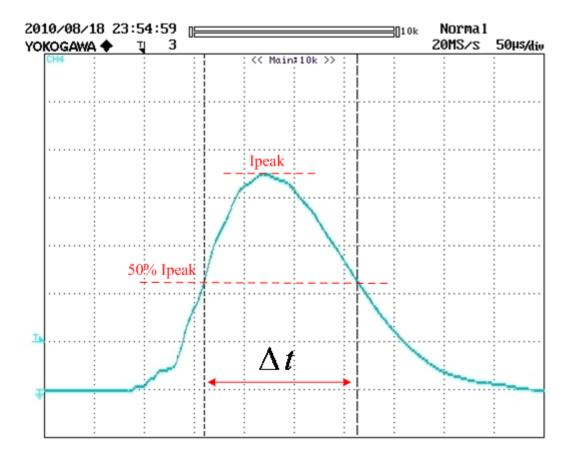
PHILIPS LIGHTING N.A.



LEDHCNA0024V41FLO

Brand Name	XITANIUM
Description	100W 24V 4.1A
Input Voltage	347~480
Input Frequency	50/60Hz
RoHS	Yes
Status	Active

Inrush Current Info:



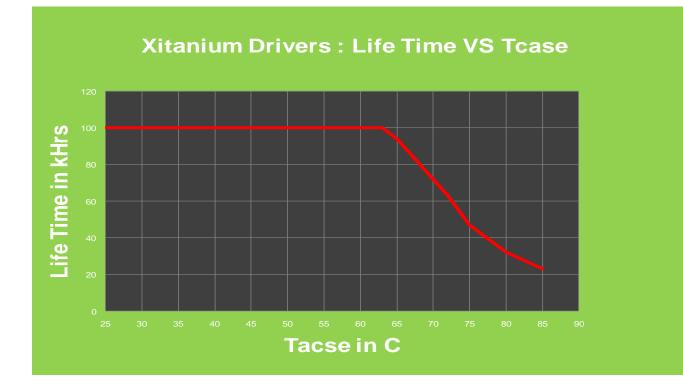
Test Voltage	lpeak [A]	50% lpeak [A]	Δt [uSec]
347	60	30	120
480	85	42.5	115

Revised 03/02/2012

PHILIPS LIGHTING N.A.

LEDHCNA0024V41FLO

Brand Name	XITANIUM		
Description	100W 24V 4.1A		
Input Voltage	347~480		
Input Frequency	50/60Hz		
RoHS	Yes		
Status	Active		



Failure Rate Info:

1. <0.01% per 1kHr @<= Tcase 80C

Revision History:

Rev No.	Date	Description	Approval	Remarks
1.1	11/17/2011	*Remove graph "Failure rate vs.	N.T.	
		Tcase		
1.2	01/16/2012	* Add Envir. Protection Rating	N.T.	
1.3	03/02/2012	*Modify Part #(Remove Dashes)	N.T.	

Revised 03/02/2012

PHILIPS LIGHTING N.A.