# YOUR CONNECTION TO QUALITY AND SERVICE

## **EDAC - A WORLD-CLASS CONNECTOR COMPANY**

Since its formation over 30-years ago, EDAC Inc. has grown to become one of the world's leading manufacturers of card-edge, rack-and-panel, D-Subminiature and specialty telecom connectors. Its strong and loyal customer base know EDAC's motto - **Your Connection to Quality and Service** - guarantees a comprehensive variety of custom connectors backed by superior customer service.

EDAC is not content to rest on its three-decade reputation for quality and service. It continually strives to improve its competitiveness, while performing to the best standards of the connector industry. The realization of the global economy and its industry-wide impact have changed the direction at EDAC. Its goals and objectives start with you: *the customer.* Its stated aim is to be the best connector company, offering superior world-class service.

EDAC is positioned to win on a global scale. Its three Customer Logistics Centres - in Toronto, London and Hong Kong - manage just-in-time inventories to respective markets. New design-to-volume programs include surface mount and pin-and-paste 'reflow' soldering connectors. There are 18 sales offices in the U.S., 12 in Europe, 11 in Canada and the rest of the world. Distribution requirements are served through over 100 stocking locations in the U.S., and in locations throughout Europe, including Germany, England, Italy, Switzerland, France and Spain.

While striving for new customers worldwide, EDAC remembers its established customers; to them, EDAC extends its sincerest thanks for the priviledge of serving their past needs, and for being a part of their new and exciting plans for the future. EDAC's newer customers soon discover what its older customers rely upon: EDAC is their **Connection to Quality and Service**.

CHECK OUT EDAC'S WEB SITE: A World-Class Connector Company On The Worldwide Web



# 621/622 SERIES



# **FEATURES**


- Two contact rows with .318" (8.08mm) footprint right-angle bend.
- .109" (2.77mm) contact spacing x
  .112" (2.82mm) row spacing.
- Plug and receptacle in 9-, 15-, 25- or 37-pin contact sizes.
- Pin and socket contact mating design with PC tail termination.
- Metal shell provides EMI/RFI shielding. Plug shell indents provide grounding and additional mating retention.
- Grounding features include top or bottom ground plates and four-prong boardlock for superior retention to PC board.
- Mounting options for panel mount or connector mating include through-hole, threaded inserts and threaded standoffs.
- D-shaped connector mating outline provides polarization.
- Design based on requirements of MIL-C-24308, EIA RS-232 and RS-449.

# **SPECIFICATIONS**

- Insulator Material: Thermoplastic polyester, UL 94V-0; chemical resistant; colour - black.
- Ferrite Specifications: Attenuation 20dB MIN @ 30Mhz, 30dB MIN @ 50MHz, and 50dB MIN @ 100Mhz.
- Contact Material: Plug contacts brass; receptacle contacts - phosphor bronze.
- Contact Plating: Gold (see Ordering Code) over nickel for the mating area; tin/lead plating on contact tails.
- Shell Material: Nickel-plated steel.
- · Current Rating: 5 amperes.
- Contact Resistance: 10 milliohms maximum.
- Dielectric Withstanding Voltage: 1000 V AC rms @ sea level.
- Insulation Resistance: 5000 megohms minimum.
- Operating Temperature: -55° to +105° C
- Engagement & Seperation Force: 1 to 10 oz. (0.28 to 2.78 N) per contact position.

# **621/622 SERIES ORDERING CODE**

### **Example:**



### **SERIES**

621	Plug
622	

#### **TOTAL CONTACTS**

**009, 015, 025, 037**.....50 (machined pin only)

### **CONTACT/PLATING CODE**

260	Gold Flash (Class 3)
560	10µ" (0.25µm) (Class 2)
	30µ" (0.76µm) (Class 1)
	Ferrite Filter

## **EDAC INTERNAL USE**

• .....Indicates generic internal use code

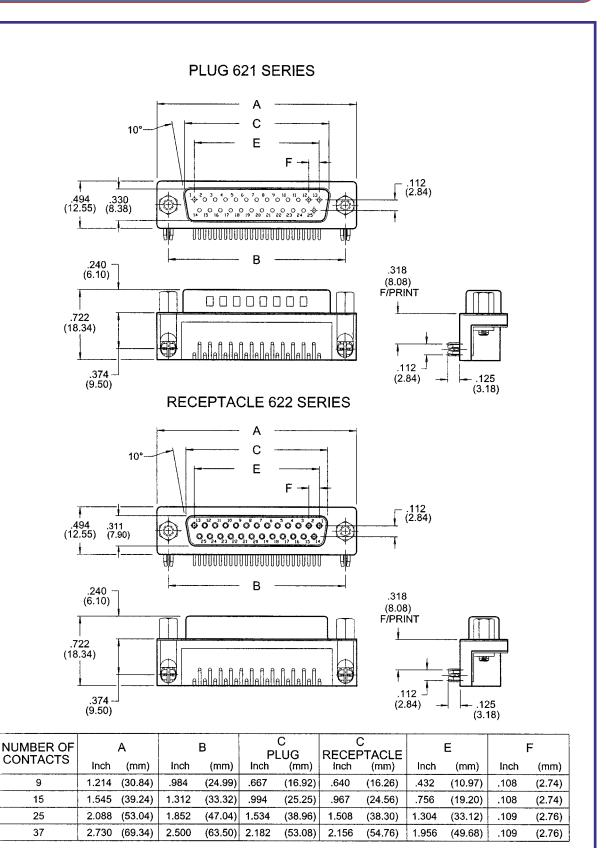
### **GROUNDING FEATURE**

...... .120" (3.05mm) dia. through hole top ground
 ..Two-prong boardlocks for .120" (3.05mm) dia. PCB hole
 ..Four-prong boardlocks for .120" (3.05mm) dia. PCB hole

## **MOUNTING OPTION**

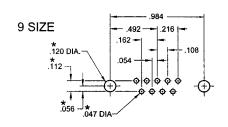
0	#4-40 UNC fixed standoff
1	125" (3.18mm) dia. through-hole
2	#4-40 UNC threaded insert
3	#4-40 UNC threaded standoff
5	#4-40 UNC threaded standoff & lock washer.

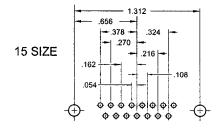
# 621/622 SERIES

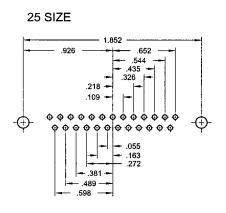


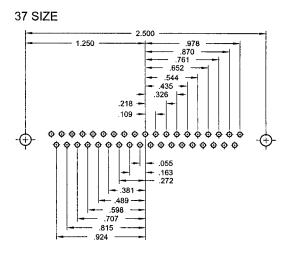
# HOLE PATTERN RECOMMENDED

FOR SERIES 619, 620, 621, 622, 627, 628, 629 AND 630

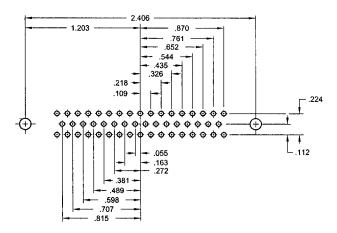












\* TYP. ON ALL PATTERNS