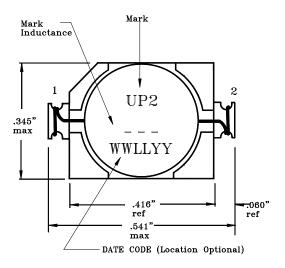
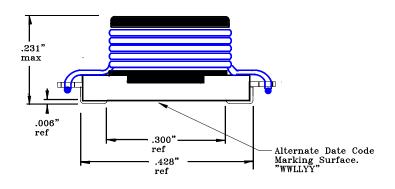
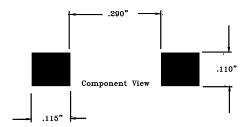
RECOMMENDED PCB PAD LAYOUT

TOP VIEW

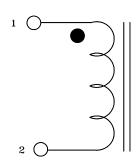


FRONT VIEW





SCHEMATIC



Notes:

- 1) Tolerances +/- .005" unless otherwise specified.
- 2) Stamping: Stamp unit on top of core as shown

Line 1 UP2; line 2 Inductance (per family table chart).

3) RoHS Compliant

Cooper Electronic Technologies 3601 Quantum Boulevard, Boynton Beach FL. 33426

UniPac2 SMT Inductor Line FINISHED ASSEMBLY/FAMILY TABLE.

SIZE	Drawing Number:		UP2-R Inductor Line		
Α	Revision Level:	J	Sheet 3 of 45		

UniPac2 Family Table	Custo	mer Information			
PN	Rated Inductance µH	OCL nominal +/-20% µH Note(1)	I rms Amperes Note(2)	Isat Amperes Note(3)	DCR ohms (Ω) maximum. @ 20°C.
UP2-R47-R	.47	.595	10.1	11.4	.0049
*UP2-1R0-R	1.0	1.00	9.0	9.9	.0081
UP2-1R5-R	1.5	1.46	8.1	7.9	.0103
*UP2-2R2-R	2.2	2.39	6.9	6.1	.0115
UP2-3R3-R	3.3	3.3***	6.5	5.1	.0138
*UP2-4R7-R	4.7	4.77	5.7	4.2	.0173
UP2-6R8-R	6.8	6.63	5.0	3.6	.0230
**UP2-8R2-R	8.2	8.71	4.7	3.2	.0245
*UP2-100-R	10	9.73	4.3	3.3	.0299
*UP2-150-R	15	15.43	3.6	2.4	.0449
*UP2-220-R	22	22.50	2.9	2.0	.0644
*UP2-330-R	33	33.13	2.4	1.7	.0989
*UP2-470-R	47	48.65	1.9	1.4	.1461
UP2-680-R	68	68.17	1.7	1.2	.1898
**UP2-820-R	82	85.60	1.5	1.0	.2473
UP2-101-R	100	102.60	1.4	.95	.2772
UP2-151-R	150	152.70	1.1	.78	.4244
UP2-221-R	220	230.00	.93	.62	.6360
UP2-331-R	330	338.00	.76	.51	.9775
**UP2-471-R	471	471.8	.55	.44	1.31

Part number definition:

First 3 characters = Product code and size.

Last 3 characters = Inductance in μH . R=decimal point.

If no R is present third character = # of zeros.

Part Numbers that are *BOLDED are stocked standard product. All others are not stocked but available upon request. Part Numbers that are **BOLDED are Non-catalog and non-stocked product but are available upon request.

Notes:	Co	oper Electronic Technol	ogies	
(1) Test parameters: 0.250Vrms, 100KHz, and 0.0Adc.	36	3601 Quantum Boulevard,Boynton Boulevard,FL 33426		
(2) Rms current for a ΔT of 40°C. at an ambient temeperature of 85°C				
(3) Peak current for approximateley a 10% rolloff.	Ur	UniPac2 SMT Inductor Line FINISHED ASSEMBLY/		
(4) Units supplied in tape and reel (600 units per 13" reel) packaging. EIA481 compliant.	FA	FAMILY TABLE.		
(5) OCL= Open circuit inductance.				
(6) Hipot: winding to core 300Vdc min.				
(7) *** UP2-3R3 to be tested to meet 3.3uH +/-20%	SĽ	ZE Drawing Number:	UP2-R Inductor Line	
	l A	Revision Level: J	Sheet 5 of 45	