Microminiature SPDT, Key Switches



Features/Benefits

- High reliability/long life
- Designed for low level switching
- Ready to implement on PCB
- Latching function available
- Several button options
- RoHS compliant and compatible

Typical Applications

- Medical
- Instrumentation
- Industrial electronics
- Audio electronics

Construction

FUNCTION: momentary or push-push

CONTACT ARRANGEMENT: 1 change over contact SPDT, NO

MODE OF SWITCHING: Non-shorting DISTANCE BETWEEN BUTTON CENTERS:

HORIZONTAL MINIMUM: 12,7 (0.500) or 17,78 (0.700)

VERTICAL MINIMUM: 17,78 (0.700)

TERMINALS: PC pins

MOUNTING: Soldering, centering pins

Mechanical

TOTAL TRAVEL: ≤ 3 (.0018) SWITCHING TRAVEL: 1,5 (0.0591)

LATCHING TRAVEL: 1,8 (0.0709)

OPERATING FORCE: 1.5 +/- 0.5 N (150 +/- 50 grams)

Process

SOLDERABILITY: Max. soldering time and temperature: 5 s at 260°C

Electrical

SWITCHING POWER MAX.: 240 mW DC SWITCHING VOLTAGE MAX.: 24 V DC SWITCHING CURRENT MAX.: 10 mA DC

CARRYING CURRENT AT 20°C (push-push version): 100 mA

DIELECTRIC STRENGTH (50 Hz, 1 min): 500 V OPERATING LIFE with or without max. switching power

Momentary: ≥ 5 x 10⁶ operations Push-push: ≥ 5 x 10⁵ operations CONTACT RESISTANCE: Initial $\leq 50 \text{ m}\Omega$ After 5 x 10° operations: \leq 100 m Ω INSULATION RESISTANCE: $\geq 10^{10} \Omega$ CAPACITANCE at f= 10 kHz: ≤ 0.8pF BOUNCE TIME: ≤ 2.5 ms

Operating speed 400 mm/s (15.75/s)

Environmental

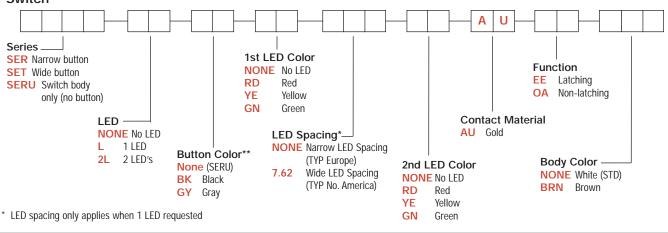
OPERATING TEMPERATURE: -25°C to 85°C.

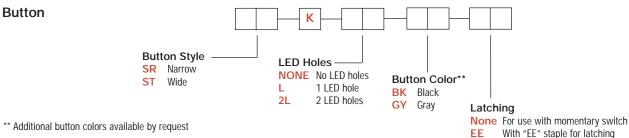
How To Order

Our easy build-a-switch concept allows you to mix and match options to create the switch you need. To order, select desired option from each category and place it in the appropriate box.



Key Switches



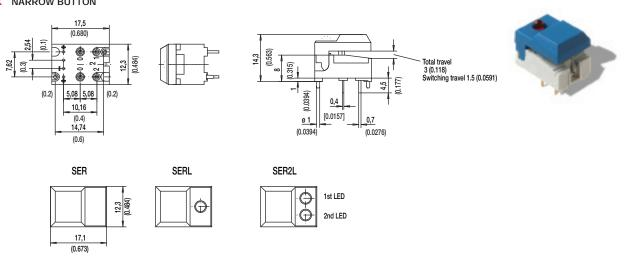




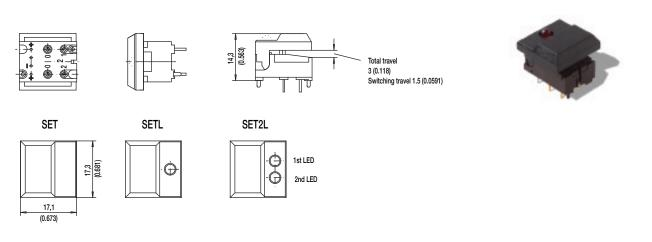
Dimensions are shown: mm (inch) Specifications and dimensions subject to change

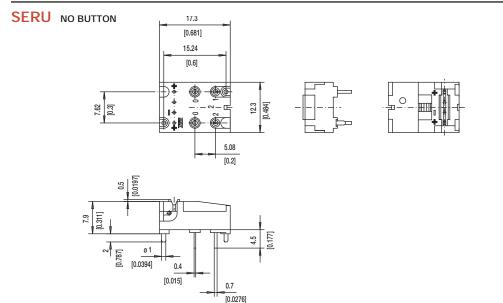
DESIGNATION

SER NARROW BUTTON



SET WIDE BUTTON







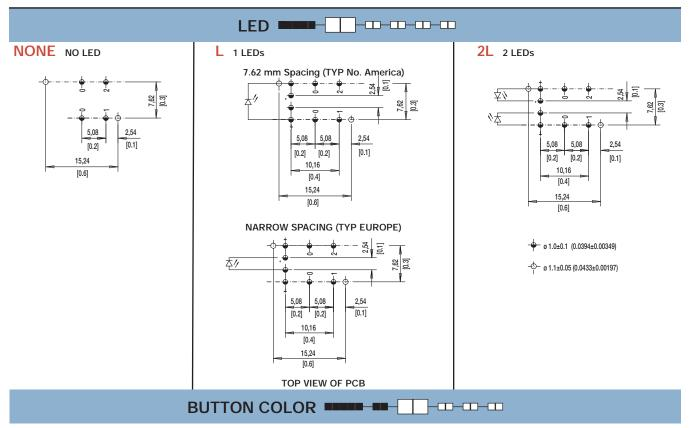


First Angle Projection

Specifications and dimensions subject to change



Microminiature SPDT, Key Switches



BK BLACK

GY GRAY

Key Switches п

Other button colors available by request [red (RD), green (GN), white (WH), yellow (YE), blue (BU), orange (OG)].



OPTION CODE	COLOR
NONE	Models without LED
RD	Red
GN	Green
YE	Yellow

CONTACT MATERIAL

OPTION CODE	MATERIAL
AU	Gold

FUNCTION -----

OPTION CODE	COLOR	SCHEMATIC
OA	Momentary	
EE	Push-Push	



Dimensions are shown: mm (inch)
Specifications and dimensions subject to change



