PHA Series Short Stroke Pushbutton Switches



Features/Benefits

- Momentary or latching action
- Low cost, reliable contact design
- 2, 4 & 6 pole configurations
- Sealed contacts
- Optional buttons
- RoHS compliant

Typical Applications

- · Computers and peripherals
- Instrumentation and measurement equipment
- Non-power, on-off switch applications

Specifications

SWITCHING POWER MAX.: 3 W DC SWITCHING VOLTAGE MAX.: 30 V DC SWITCHING CURRENT MAX.: 100 mA DC

DIELECTRIC STRENGTH (50 Hz/1 min.): 500 V between open contacts. 1500 V between chassis and contacts.

OPERATING LIFE: Impulse/momentary (OA): ^ 10⁴ operations.

Latching (EE): $^{1}0^{4}$ operations CONTACT RESISTANCE: New: %20 m Ω After 105 operations: %40 m Ω INSULATION RESISTANCE: $^{10}\Omega$

CAPACITANCE: %1.5 pF CONTACT BOUNCE: %2 ms

Operating speed 200 mm/s (7.87 inch/s)

TOTAL TRAVEL/LATCHING TRAVEL: 2.5mm/1.5mm (.0984 inch/.0591 inch)

OPERATING FORCE:

2U: 170cN±50cN (170 grams±50 grams) 4U: 230cN±70cN (230 grams±70 grams) 6U: 300cN±100cN (300 grams±100 grams)

SEALING: Sealed contacts.

Materials

FIXED TERMINAL: Brass, silver plated.

MOVABLE CONTACT: Phosphor bronze, silver plated.

SWITCH BODY: PPE
ACTUATOR: POM
STANDOFF CLIP: POM
RETURN SPRING: Music wire.

RETURN SPRING RETAINER: Carbon steel, tin plated.

DETENT SPRING PLATE: Phosphor bronze.

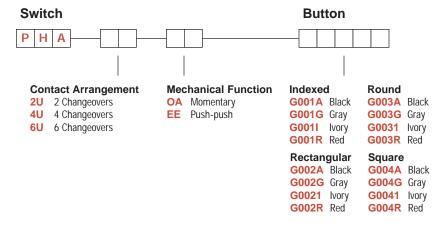
DETENT SPRING: Stainless steel. BASE: Laminated phenolic. TERMINAL SEAL: Epoxy.

NOTE: All models are RoHS compliant and compatible.

NOTE: Specifications and materials listed above are for switches with standard options. For information on specific and custom switches, consult Customer Service Center.

Build-A-Switch

To order, simply select desired option from each category and place in the appropriate box. Available options are shown and described on pages A-85 thru A-87. For additional options not shown in catalog, consult Customer Service Center.



BUTTON REMOVAL

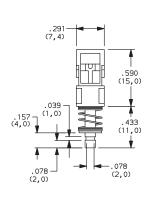
A button of a push-push switch should only be removed in the "OFF" non-latching position.

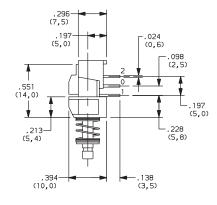


PHA Series Short Stroke Pushbutton Switches

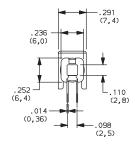
DESIGNATION ——————

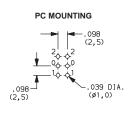
2U 2 CHANGEOVERS



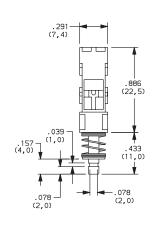


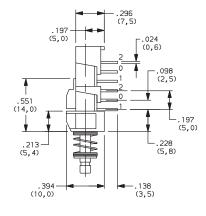




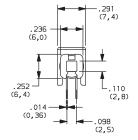


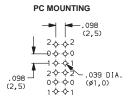
4U 4 CHANGEOVERS













Specifications and dimensions subject to change



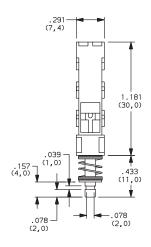


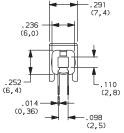
PHA Series Short Stroke Pushbutton Switches

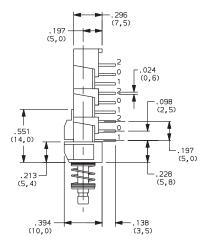
DESIGNATION ———————

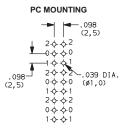
6U 6 CHANGEOVERS











CONTACT ARRANGEMENT

OPTION CODE	NO. OF POLES *	SCHEMATIC
2U	2PDT	0 0 0 1 0 2 1 0 2
4U	4PDT	2X 1 0 0 0
6U	6PDT	3X 1 0 0 0 0

*Non-shorting contacts.

OPTION CODE	FUNCTION
OA	Momentary
EE	Push-push





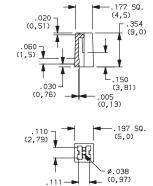
PHA Series Short Stroke Pushbutton Switches

BUTTONS

Indexed

G001A Black G001G Gray G001I Ivory G001R Red

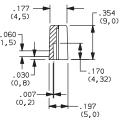


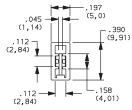


Rectangular

G002A Black G002G Gray G002I Ivory G002R Red



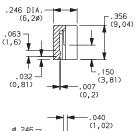


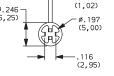


Round

G003A Black G003G Gray G003I Ivory G003R Red




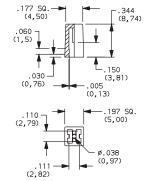




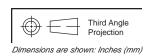
Square

G004A Black G004G Gray G004I Ivory G004R Red









Specifications and dimensions subject to change