## 8500 Series Subminiature Pushbutton Switches



### Features/Benefits

- Pre-travel or over-travel models available
- Ratings up to 3 AMPS
- Reliable contact design
- RoHS compliant

### Typical Applications

- Detection
- Telecommunications and networking equipment
- Computers and peripherals



### **Specifications**

CONTACT RATING: Q contact material (853X Models): 1 AMP @ 120 V AC or 28 V DC; (855X Models): 3 AMPS @ 120 V AC or 28 V DC. See page A-65 for additional ratings.

**ELECTRICAL LIFE:** 

853X MODELS: 250,000 actuations at full load. 855X MODELS: 10,000 actuations at full load.

CONTACT RESISTANCE: Below 30 m $\Omega$  typ. initial @

2-4 V DC, 100 mA, for both silver and gold plated contacts.

INSULATION RESISTANCE:  $10^9\Omega$  min.

DIELECTRIC STRENGTH: 1,000 Vrms min. @ sea level.

OPERATING TEMPERATURE: -30°C to 65°C.

**NOTE:** Any models supplied with Q, B or G contact material are RoHS compliant.

**NOTE:** Specifications and materials listed above are for switches with standard options. For information on specific and custom switches, consult Customer Service Center.

### **Materials**

CASE: Glass filled phenolic or diallyl phthalate (DAP) (UL 94V-0).

PLUNGER: Phenolic or glass filled polyester, black standard(UL94V-0).

CAP & FRAME: Nylon, black, standard.

BUSHING: Brass, nickel plated.

CONTACTS: Q contact material: Coin silver, silver plated. See page

A-65 for additional contact materials.

TERMINALS: Q contact material: Copper alloy, silver plated. See page

A-65 for additional contact materials.

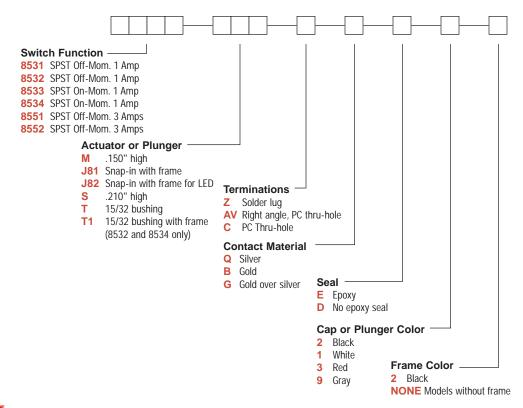
TERMINAL SEAL: Epoxy.

HARDWARE: Nut: Brass, nickel plated; Lockwasher: Steel, bright

nickel plated.

### **Build-A-Switch**

To order, simply select desired option from each category and place in the appropriate box. Available options are shown and described on pages A-63 thru A-66. For additional options not shown in catalog, consult Customer Service Center. All models have epoxy terminal seal and are compatible with all "bottom-wash" PCB cleaning methods.





Dimensions are shown: Inches (mm) Specifications and dimensions subject to change

# 8500 Series Subminiature Pushbutton Switches



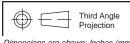
#### 

			SWITCH	UNCTION						
			POS. 1	POS. 2						
			_							
NO. POLES	MODEL NO.	RATING	▲	1	TOTAL TRAVEL		ACTUATION FORCE	SCHEMATIC		
SP	8531	1 AMP	OFF	MOM.	.095 (2,41) TYP.	with overtravel .042 (1,07) TYP.	7.7 oz (220g) TYP.	N.O. with overtravel		
	8551	3 AMPS	OFF						• •	
SPST  1/4-40 UN5-2A  EPOXY SEAL  (4,39)  .157 DIA.  (3,990)  .227 .427 .220  (5,77) (10,85) (5,59)  Part number shown: 8531MZQE2								.015 TYP. (0,38)		
- urt ridi	niber snown. ess n	WE GEE								
SP	8532	1 AMP	OFF	MOM.	.050 (1,27) TYP.		6 oz (170g) TYP.	N.O.		
	8552	3 AMPS							T T	
SPST  (3,81)  (3,81)  (3,81)  (3,990)  (3,990)  (4-40 UNS-2A  (9,530)  (10,381)  (100 (2,54)  (100 (2,54)										
Part nu	mber shown: 8532	MZQE2	<del>                                     </del>				<del>                                     </del>	<u> </u>		
SP	8533	1 AMP	ON	MOM.	.080 (2,03) TYP.	with pretravel .057 (1,45) TYP.	11.5 oz (456 g) TYP.	N.C. with pretravel		
	8534	1 AMP	ON	MOM.	.032 (0,81) TYP.	with overtravel .028 (0,71) TYP.	10.3 oz (282g) TYP.	N.C. woth overtravel		
SPS	mber shown: 8533	MZQE2	.157 DIA. (3,990)	<b>*</b>	1/4-40 UNS 250	.209 (5,31)	375 DIA. (9,530). (2,5	.015 TYP. (0,38)		

MOM. = Momentary

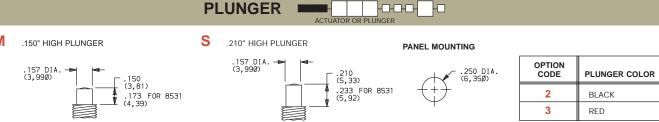
All models  $\,_{\odot} \mbox{\ensuremath{{\bf N}}} \mbox{\ensuremath{{\bf with}}} \mbox{\ensuremath{{\bf G}}} \mbox{\ensuremath{{\bf or}}} \mbox{\ensuremath{{\bf Q}}} \mbox{\ensuremath{{\bf contact}}} \mbox{\ensuremath{{\bf all}}} \mbox{\ensuremath{{\bf options}}} \mbox{\ensuremath{{\bf with}}} \mbox{\ensuremath{{\bf G}}} \mbox{\ensuremath{{\bf or}}} \mbox{\ensuremath{{\bf Q}}} \mbox{\ensuremath{{\bf contact}}} \mbox{\ensuremath{{\bf all}}} \mbox{\ensuremath{{\bf options}}} \mbox{\ensuremath{{\bf options}}} \mbox{\ensuremath{{\bf with}}} \mbox{\ensuremath{{\bf G}}} \mbox{\ensuremath{{\bf or}}} \mbox{\ensuremath{{\bf Q}}} \mbox{\ensuremath{{\bf or}}} \mbox{\ensuremath{{\bf contact}}} \mbox{\ensuremath{{\bf options}}} \mbox{\ensuremath{{\bf optio$ 

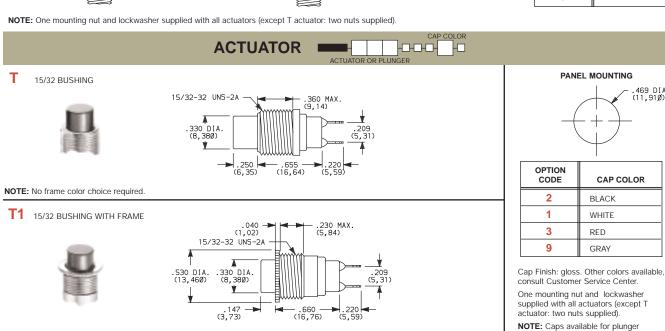






### 8500 Series **Subminiature Pushbutton Switches**





**NOTE:** No frame color choice required. Available with 8532 and 8534 models only.



Cap and Frame Finish: matte. consult Customer Service Center.

options, see page A-65.

One mounting nut and lockwasher supplied with all actuators.

NOTE: Caps & frames available separately, see pages A-65 and A-66.

.500 (12,70)

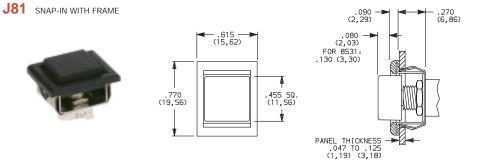
-.005 R. MAX. (0,13) TYP.

.500 (12,70)

## PANEL MOUNTING J81 Actuator .005 R. MAX. (0,13) TYP. - .600 -(15,24) J82 Actuator - .520 -(13,21) - .600 -(15,24) Third Angle Projection

Dimensions are shown: Inches (mm) Specifications and dimensions subject to change

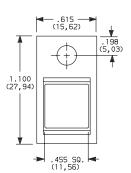
### **ACTUATOR—SNAP-IN FRONT MOUNT**

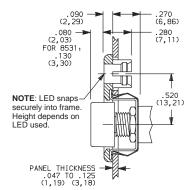


**J82** SNAP-IN WITH FRAME FOR LED



LED not included. For LED information, see page A-66.




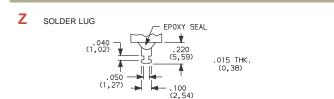


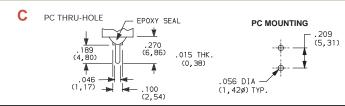


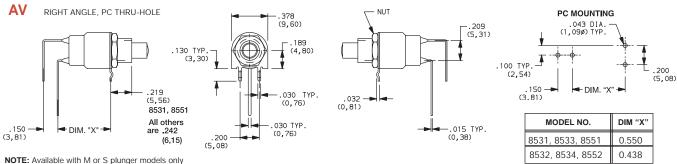
## 8500 Series **Subminiature Pushbutton Switches**











## CONTACT MATERIAL -

OPTION CODE	RoHS COMPLIANT *	RoHS COMPATIBLE *	TERMINAL PLATING	CONTACT MATERIAL	RATINGS		
В	YES	YES	GOLD <sup>1</sup>	GOLD	LOW LEVEL/DRY CIRCUIT	0.4 VA MAX. @ 20 V AC OR DC MAX.	
Q	YES	YES	SILVER <sup>4</sup>	SILVER <sup>5</sup>	POWER	853X MODELS: 1 AMP @ 120 V AC OR 28 V DC. 855X MODELS: 3 AMPS @ 120 V AC OR 28 V DC.	
G	YES	YES	GOLD OVER SILVER <sup>2</sup>	GOLD <sup>3</sup>	LOW LEVEL/DRY CIRCUIT OR POWER	0.4 V MAX @20 V AC OR DC MAX. OR 853X MODELS: 1 AMP @ 120 V AC OR 28 V DC. 855X MODELS: 3 AMPS @120 V AC OR 28 V DC.	

<sup>\*</sup> Note: See Technical Data section of this catalog for RoHS compliant and compatible definitions and specifications

- <sup>1</sup> CONTACTS & TERMINALS: Copper alloy, with gold plate over nickel plate.
- $^{\rm 2}$  CONTACTS: Coin silver, with gold plate over nickel plate.
- <sup>3</sup> TERMINALS: Copper alloy, with gold plate over nickel plate.
- <sup>4</sup> CONTACTS: Coin silver, silver plated.
- <sup>5</sup> TERMINALS: Copper alloy, silver plated.

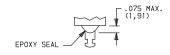
NOTE: Any models supplied with Q, B or G contact material are RoHS compliant.

All models with all options when ordered with G or Q contact material. Q contact material standard with C, Z terminations

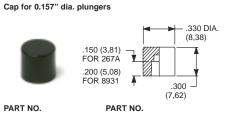
8551 & 8552 available with Q contact material only.







### REPLACEMENT HARDWARE



**267A01000** WHITE 267A02000 BLACK 267A03000 RED 267A09000 GRAY

85X2T, 8534T models only Material: Nylon Finish: Gloss

893101000 WHITE 893102000 BLACK 893103000 RED 893109000 85X1T, 8532T1 8533T, 8534T1 models only Material: Nylon

Finish: Gloss

Cap, J80, J81 & J 82 options only .450 SQ. 195 .240 (6,10) PART NO. 448901000 WHITE 448902000 BI ACK 448903000 RED 448909000 GRAY Material: Nylon Finish: Gloss or matte

Other colors available, consult Customer Service Center



PART NO. 613302263 BLACK

Material: Nylon Finish: Matte



Dimensions are shown: Inches (mm) Specifications and dimensions subject to change





## 8500 Series Subminiature Pushbutton Switches

### **AVAILABLE HARDWARE**

Frame

PART NO.
615602263 BLACK
Material: Nylon
Finish: Matte



**NOTE:** Additional nuts, locking rings and lockwashers available separately, see section "Technical Data and Additional Hardware".

Other colors available, consult Customer Service Center.

Frames snap into panel opening and are independent from switch mounting. Accurate positioning of the PC mounted switch relative to the panel opening is necessary to provide proper clearance between actuator and frame. Available in two basic styles and four panel thicknesses .047-.125 in. Material: Nylon. Finish: Matte.



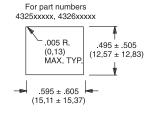


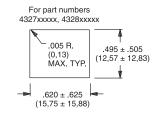
.047" (1,19) PANEL THK. .062" (1,57) PANEL THK. .090" (2,29) PANEL THK. .125" (3,18) PANEL THK.

PART NO. PART NO. PART NO. PART NO.

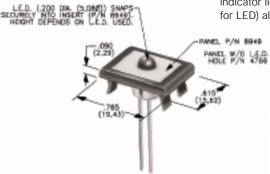
432502263 432602263 432702263 BLACK

### PANEL MOUNTING





Panel Inserts



Above frames (part nos. 432XXXXXX) are also available with insert which accepts LED for indicator light assembly. Order insert separately from frame. Blank insert panel (without hole for LED) also available. **LED not included.** 

PANEL INSERT WITH HOLE FOR LED

PART NO.

894902000

BLANK PANEL INSERT WITHOUT HOLE FOR LED

PART NO.

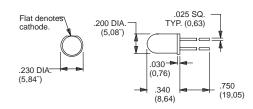
476602000 BLACK

Special colors, custom markings available, consult Customer Service Center.

### LED INFORMATION

**Process Information:** Soldering to LED leads must be completed within 5 seconds at 500°F (260°C) maximum.

LEDs are not supplied with J82 option. LED snaps into switch frame surrounding actuator and is wired externally.



Suggested LED for J82 option. Dimensions for reference only.



